Welcome to Whittle Academy!



Nursery and Reception Open Evening

Thursday 22nd June 2023



Please help yourself to a cup of tea or coffee before we begin.





Meet our EYFS Team...



In Nursery....
(The Ducklings Class)





Mrs Le Marquand (Class Teacher)



Mrs Tanner (TA & Nursery Nurse)

In Reception....
(The Robins Class)



Mrs Cherry (Class Teacher – Mon-Weds)



Mrs Smith (Class Teacher – Thurs & Friday)



Mrs Barnes (HLTA – Tues-Fri)

Aims of this evening...

- To find out more about Early Years curriculum (EYFS)
- How we will help and teach your child to learn - learning through play
- Tapestry online learning journals
- Our EYFS at Whittle
- What can you do to help and support your child at home.







What is EYFS?

Early Years Foundation Stage

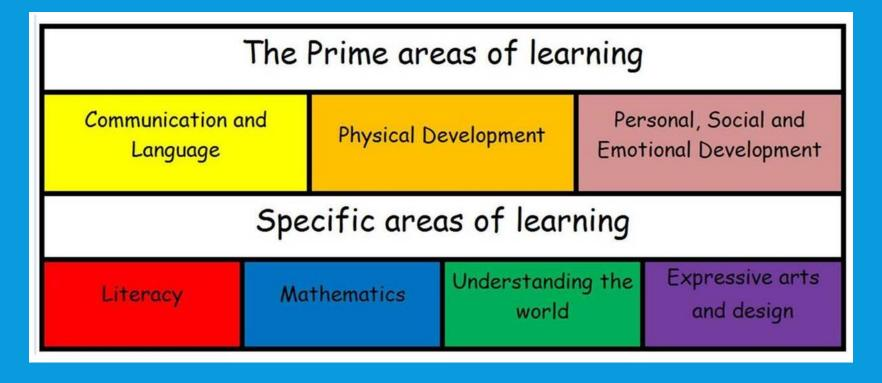
- ·Birth-5 curriculum guidance
- Welfare requirements
- Assessed at beginning of Nursery and Reception (Baseline)

Academy

Areas of Learning

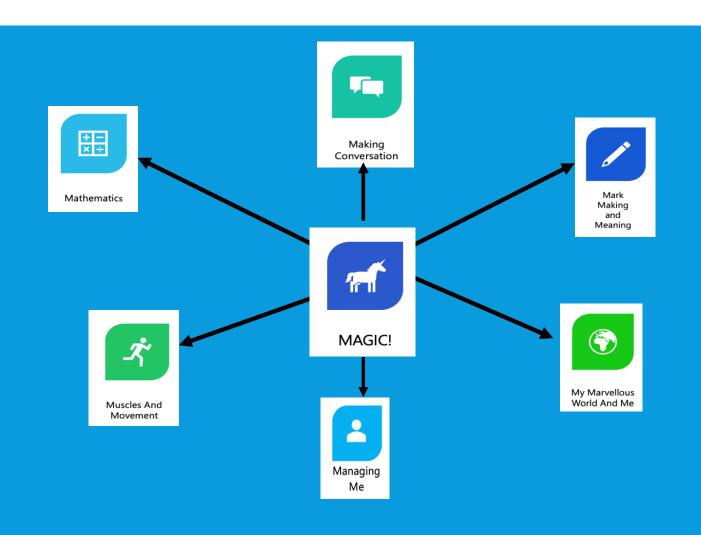
The curriculum is split into seven areas of learning...

The prime areas of learning and the specific areas.



The 5 Ms

At Whittle this is just the start. We have designed our own bespoke curriculum that encompasses the 7 areas of learning and the characteristics of learning in an engaging and exciting curriculum that we call **The Ms.**



How we Learn

- Our EYFS has a play-based approach to learning, tailored to meet the needs of each individual child.
- Learning is child-led and is planned around the interests of the children
- There are a mixture of adult-led and childinitiated activities





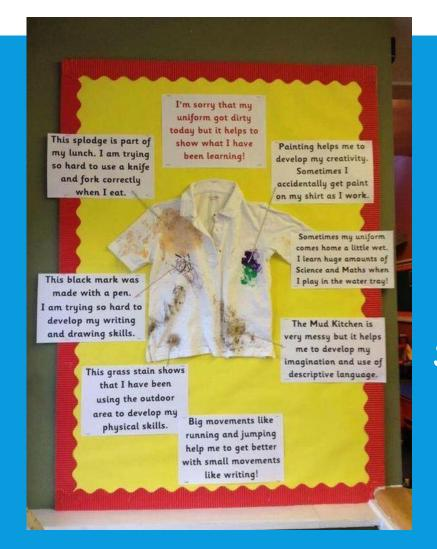




Messy Play!









Sometimes we get messy when we're learning!

Learning Environments

Every day we will use both the indoor and outdoor learning environments so please ensure your child is dressed appropriately for the weather.

- -Wellie boots (leave in school)
- -Warm coat, hat and gloves
- -Sun hat and sun cream
- -Spare change of clothes (leave in school)











Reading and Writing



- All our reading and writing is taught through a phonics scheme called Read Write Inc.
- Read Write Inc. encourages children to know all their single sounds first (phonemes) and then moves on to blending the sounds to support reading.
- Your child will bringing home a 'bedime book' from our library to share with you.
- Once they have learnt their sounds and are beginning to blend some simple words they will be given a reading book from our reading scheme alongside some high frequency words to take home.





School Uniform



Trousers or Skirts

Plain, black or grey / Summer school dress in blue

Polo Shirt

White polo shirt with or without the school logo

<u>Jumper</u>

School sweatshirt or cardigan with or without the school logo

Shoes

We would like all our children to wear black school shoes or black trainers

Socks

Plain white, black or dark grey

Snack in EYFS

All children are entitled to free milk and fruit snack every day.









School Lunches

Our meals are prepared on the premises by Catering Academy. Menus are displayed on the school website and run on a three weekly cycle.

Nursery: If your child is entitled to the 30 hour funding they can have a hot dinner at school costing £2.20.

Reception: All children in Reception are

entitled to a free hot school dinner every day.





Medicine and Illness

- Please keep us informed about any on-going medical conditions or allergies.
- If your child needs medicine in school, we will need you to take this to the office and complete a form.
- If your child is ill and unable to attend school, please phone the office as soon as possible to let us know.







An Introduction to Online Learning Journals



An easy-to-use and secure online learning journal helping staff and families celebrate their children's learning and development



What is Tapestry?





- Parents can view their child's journal on mobile devices, tablets and on home computers at any time!
- Parents can comment on observations or even add their own!
- A password and PIN is required to access Tapestry for all users.
- Only parents can view the individual observations of their child.



Tapestry Learning Journals



MARK MAKING AND MFANING

09 Jun 2022 09:00 AM by Liz Cornfoot

Q autumn-Rose independently used today's phonic sound in her picture. She drew a butterfly to go with 'b'. 19.10.21 - autumn drew a lovely picture of a hedgehog following our carpet session. She found





People and communities



MUSCLES MOVEMENT AND ME

08 Jun 2022 03:30 PM by Jodie Barnes

Q autumn-Rose independently cut out and assembled her mask with some help to make the headband. Amazing! 24.09.21: autumn was confident and could move along each area of the Trim trail independently.







Listening and attention

Moving and handling

Health and self-care

Creating with materials Mathematics

5 Ms

Mark Making and Meaning Mathematics Making Conversation Muscles and Movements My Marvellous World

How to use Tapestry at home



iOS (Apple)

Search 'EYFS Tapestry' in the app store



Website

https://tapestryjournal.co m



Android

Search 'EYFS
Tapestry' in the
Google Play
store



All user guides are available today and can be found in your information packs. There are also lots of video guides on you tube and on Tapestry's website.

Starting Nursery and Reception

What your child will need...

- Named water bottle
- Lunch box (if having packed lunches)
- ·Spare clothes in a named bag (to be kept in school)
- Wellies (to be kept in school)
- Appropriate coat and shoes (Velcro)
- ·A bag to carry all their belongings.



Please label <u>all</u> items of clothing including wellies and shoes with your child's name.

Home visits and starting arrangments

- Home visits only for children NEW to Whittle this year. You will be able to arrange this today.
- Reception Home visits July
- Nursery Home visits September
- The Reception class will also have a 'Transition Day' in July where they will come into school.
- Both Nursery and Reception classes will have 'staggered' starts in September. We will share these details with you.








How to help your child settle in well

- Talk to your child about what to expect
- Read stories about starting school
- Encourage independence
- Teach your child some keywords or phrase









Time to see the classrooms!...

Please come and have a look at our classrooms before you go, where you will be able to...

- -Talk to us about your child and ask lots of questions!
- -See where your child will be spending their day
- -Sign up for your home visit date and time (new children only)
- -Collect your information pack (Please complete these as soon as you

can and return to the school office before Friday 21st July).



